
Cassettes

Cassette with Extruded Side Walls

Cassette with four Depth Profiles



Cassette with Heat Sink









Cassettes



Description

The cassette has two functions:

It can be inserted into a subrack just like a PCB and it can accommodate plug-in boards.

Three cassette versions are available:

1. A cassette with extruded side walls

Extruded side walls in combination with a front panel and a rear panel make up the basic cassette which is then fitted with top and bottom plates.

2. A cassette with four depth profiles

Four identical depth profiles in combination with a front panel and a rear panel make up the basic cassette which is then fitted with top and bottom plates. Two side service apertures are created which make the interior of the cassette easily accessible for inspection purposes. These apertures can be closed off using slide-in panels.

3. Cassette with cover hood

This version consists of a extruded side wall at the left to which the protective cover with an integrated rear wall is attached. The rear has a 4 HP aperture for installing an IEC 60 603-2 type B, C, D or F connector.

The special design features of the cassettes:

 \checkmark The side edges of the front panel are slit for insertion of RFI gaskets which harmonically blend into the front panel grid and which require no additional space.

 \checkmark The cassettes fit into all IEC 60 297 subracks.

 \checkmark The cassette is fitted in the subrack using PCB guide mounts. For the right side of the cassette the guide mount is installed rotated by 180°.

✓ Suitable for accommodating Euroboards (3U, 6U) in accordance with IEC 60 297.

 \checkmark The side walls and depth profiles have guide channels for insertion of 3U or 6U boards; only installation at the left is standardized.

 \checkmark Additional guide mounts can be snapped into the top and bottom cover panels to accommodate internal boards.

 \checkmark When used in a subrack the distance between the cassette and the PCB to the right of it is 2.47 mm.

Rear panel:

Three different rear panels are available:

1. Cassette "RG" (rear panel closed):

This cassette is particularly suitable for any installation.

2. Cassette "RT" (rear panel with partial aperture): The rear panel has a 4HP aperture for installation of a connector.

3. Cassette "RV" (rear panel with full aperture): The rear panel has an aperture across its full width and is perforated for installation of connectors.

Dimensions

The cassette design is based on the following grid: Horizontal pitch 5.08 mm Height pitch 44.45 mm Depth pitch 10.00 mm

Technical data

Standards	IEC 60 297, Part 3
Material	"RV" rear panel, top and bottom panels: sheet steel mounting parts: steel handles: plastic other parts: aluminum
Finish	side panel, covers, "RV" rear panel: untreated front panel: front anodized, rear and edges untreated other parts: colorless chromated
Protection class	IP 30
Utilization category	-25 °C to 70 °C, =< 75 % relative humidity, condensation possible
Electrical requirements	all parts are electrically bonded to one another following assembly in accordance with VDE 100 § 8 Nb.

RFI shielding of Cassettes.

The Cassettes are manufactured from electrically conductive materials and screwed together.

The RFI shielding can be further enhanced by increasing the number of screws used in vulnerable areas to obtain a superior RFI seal:

1. Top and bottom plates/ front panels

Additional mounting blocks can be used between the top and bottom covers and the front plate.

The top and bottom covers are pierced every 5.08 mm and by drilling extra holes in the front plane, additional contact points can be made.

2. Top and bottom plates/ rear panels

Additional mounting blocks can be used between the top and bottom plates and the rear panels. The top and bottom plates are pierced every 5.08 mm

and by drilling extra holes in the rear panel types "R" and "RT", additional contact points can be made. Rear panel type "RV" are pre-punched at 5.08 mm as standard and require no further modification.

3. 6 U Side wall / front panel

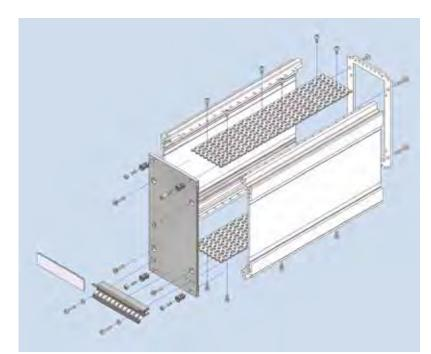
Two additional screws can be used in the front panel (one each side) to gain extra contact points to the side extrusion. Both the front panel and the extrusion require additional drilling.

Intermas Cassettes have excellent RFI Shielding properties as standard.

But should you wish to enhance the RFI shielding, then please contact one of our specialists for further assistance.

Please ask your local representative for your personal assistance. You find your contact person on our homepage: www.intermas-el.com

Cassette with Extruded Side Walls



Cassette with Extruded Side Walls

The cassette kits includes following rear panels:

- 1. Rear panel closed (RG)
- 2. Rear panel with partical aperture (RT)
- 3. Rear panel with full aperture (RV).

Kit constists of:

2 extruded side walls
1 rear panel
2 top/bottom plate
1 front panel, with slits in the side edges for insertion of RFI gaskets
1 handle
1 aluminum ident-plate
Mounting parts

Delivery

The cassette is delivered unassembled as individual parts or as a kit.



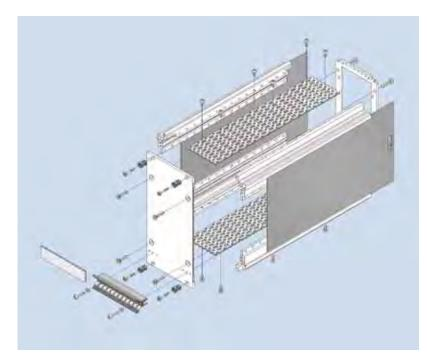


Ordering details kit cassette with extruded side walls

	nom. height [U]	nom. width [HP]	nom. depth 160 mm order no. 409.	nom. depth 220 mm order no. 409.
RT	3	08	165 617	165 625
RG	3	10	165 602	165 610
RG	3	12	165 603	165 611
RG	3	14	165 604	165 612
RG	3	21	165 605	165 613
RG	3	28	165 606	165 614
RG	3	42	165 607	165 615
RV	3	10	165 634	165 642
RV	3	12	165 635	165 643
RV	3	14	165 636	165 644
RV	3	21	165 637	165 645
RV	3	28	165 638	165 646
RV	3	42	165 639	165 647



Cassette with four Depth Profiles



Cassette with four Depth Profiles

The cassette kits includes following rear panels:

- 1. Rear panel closed (RG)
- 2. Rear panel with partical aperture (RT)
- 3. Rear panel with full aperture (RV).

Kit constists of:

- 4 depth profiles
- 2 struts
- 2 side plates
- 1 rear panel 3 U / 2 rear panels 6 U
- 2 top/bottom plate
- 1 front panel, with slits in the side edges for insertion of RFI gaskets
- 1 handle
- 1 aluminum ident-plate
- Mounting parts

Delivery

The cassette is delivered unassembled as individual parts or as a kit.

Ordering details kit cassette with four depth profiles



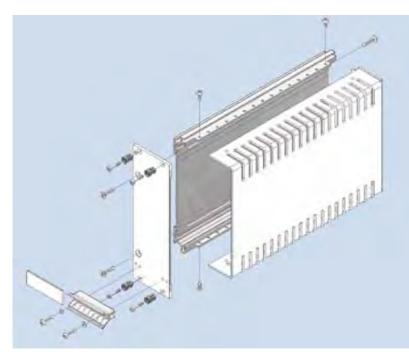




	nom. height [U]	nom. width [HP]	nom. depth 160 mm order no. 409.	nom. depth 220 mm order no. 409.
RT	3	08	165 713	165 721
RG	3	10	165 698	165 706
RG	3	12	165 699	165 707
RG	3	14	165 700	165 708
RG	3	21	165 701	165 709
RG	3	28	165 702	165 710
RG	3	42	165 703	165 711
RV	3	10	165 730	165 738
RV	3	12	165 731	165 739
RV	3	14	165 732	165 740
RV	3	21	165 733	165 741
RV	3	28	165 734	165 742
RV	3	42	165 735	165 743
RT	6	08	165 873	165 881
RG	6	10	165 842	165 850
RG	6	12	165 843	165 851
RG	6	14	165 844	165 852
RG	6	21	165 845	165 853
RG	6	28	165 846	165 854
RG	6	42	165 847	165 855
RV RV	6	10 12	165 858 165 859	165 866 165 867
RV	6	12		
RV	6	21	165 860 165 861	165 868
RV				165 869
	6	28	165 862	165 870
RV	0	42	165 863	165 871

Cassettes

Cassette with Cover Hood



Cassette with Cover Hood

Kit constists of:

 extruded side wall
 cover hood
 front panel, with slits in the side edges for insertion of RFI gaskets
 handle
 aluminum ident-plate
 Mounting parts

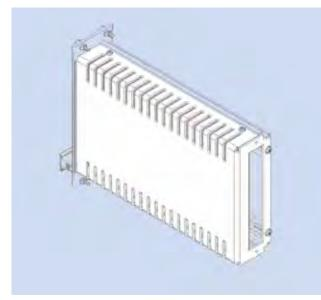
Delivery

The cassette is delivered unassembled as individual parts or as a kit.

Ordering details kit cassette with cover hood

		nom. depth	nom. depth
		160 mm	220 mm
nom. height	nom. width	order no.	order no.
[U]	[HP]	409.	409.
3	6	166 112	166 116
3	7	166 113	166 117
3	8	166 114	166 118

Individual parts of the cassettes



Cover Hood

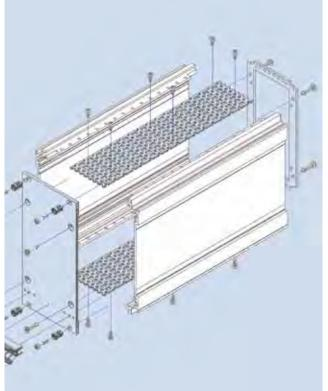
Material:aluminumFinish:blank

Ordering details cover hood

nom. height [U]	nom. width [HP]	nom. depth 160 mm order no. 409.	nom. depth 220 mm order no. 409.
3	6	165 896	166 100
3	7	165 897	166 101
3	8	165 898	166 102

Cassettes

Individual Parts of the Cassette



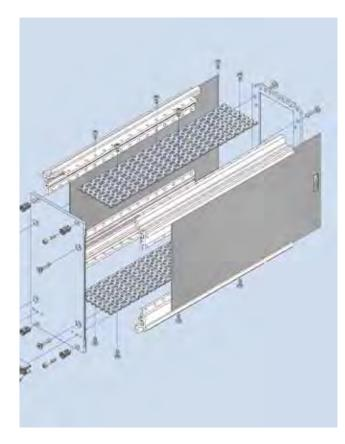
Extruded Side Wall

Material:aluminumFinish:colorless chromated

...

Ordering details

extruded side walls		
	3 U	
nom. depth	order no.	
[mm]	409.	
160	079 202	
220	079 203	



Depth Profiles

Material:aluminumFinish:colorless chromated

Ordering details

depth profiles		
nom. depth	order no.	
[mm]	409.	
160	039 603	
220	039 604	

Side Plates

Material:aluminumFinish:blank

Ordering details side plates

	3 U	6 U
nom. depth	order no.	order no.
[mm]	409.	409.
160	039 542	039 546
220	039 543	039 547

Strut 6 U

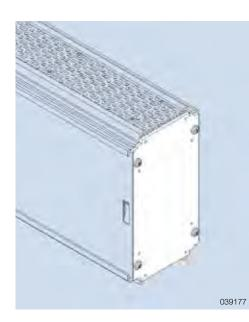
Material:aluminumFinish:colorless chromated

order no.: 409. 039 540

Cassettes

This catalog contains stock and standard parts. Other products and sizes on request.

Individual Parts of the Cassettes



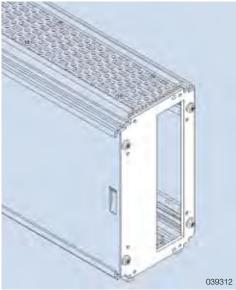
Rear Panel RG

3 U panel wall closed. 6 U cassettes require two 3 U rear panels.

Material:aluminumFinish:blank

Ordering details rear panel RG

real parler no		
nom. width	order no.	
[HP]	409.	
8	-	
10	166 237	
12	166 238	
14	166 239	
21	166 240	
28	166 241	
42	166 242	



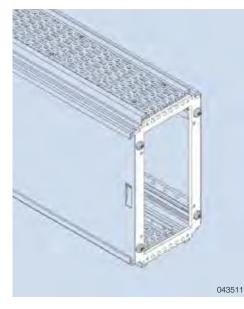


3 U rear panel with partical aperture. 6 U cassettes require two 3 U rear panels.

Material: aluminum Finish: blank

Ordering details

rear panel RT	Γ
nom. width [HP]	order no. 409.
8	166 243
10	-
12	-
14	-
21	-
28 42	-
42	-



Rear Panel RV

3 U Rear panel with full aperture. 6 U cassettes require two 3 U rear panels.

Material:steelFinish:galvanized und colorless chromated

Ordering details rear panel RV

real parter in	
nom. width	order no.
[HP]	409.
8	-
10	043 514
12	043 516
14	043 518
21	043 525
28	043 532
42	043 546

Individual Parts of the Cassettes

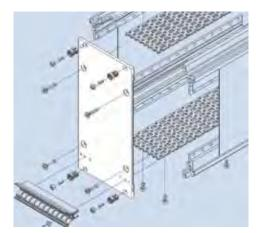


Top/Bottom Plate

Material:steelFinish:galvanized and colorless chromated

Ordering details top/bottom plate

J .		
	nom. depth	nom. depth
	160 mm	220 mm
nom. width	order no.	order no.
[HP]	409.	409.
8	038 687	038 763
10	038 689	038 765
12	038 691	038 767
14	038 693	038 769
21	038 700	038 776
28	038 707	038 783
42	038 721	038 797



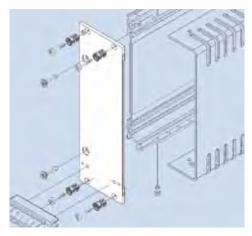
Front Panel

For cassette with extruded side panel or depth profiles.

Material:aluminumFinish:front anodized, rear and edges blank

Ordering details

front panel for cassette 3 U 6 U nom. width order no. order no. [HP] 409. 409. 115 005 119 024 8 119 026 10 115 007 119 028 115 009 12 119 030 115 011 14 21 115 018 119 037 119 044 28 115 025 42 115 039 119 058



Front Panel

For cassette with cover hood.

Material:
Finish:

aluminum front anodized, rear and edges blank

Ordering details front panel for cassette cover hood

nom. width [HP]	3 U order no. 409.
6	122 380
7	120 282
8	120 283

Individual Parts of the Cassettes

Handle FP for Front Panels

Assembled with M 2.5 screws and with 1 additional self tapping screw from 6 HP. The handle is held against torsion by means of two nipples.



Ordering details handle FP

width [HP]	length [mm]	gray order no. 409.	black order n 409.
6	29.04	103 006	103 20
7	34.12	103 007	103 20
8	39.20	103 008	103 20

 black order no. 409.
103 206
103 207 103 208
103 208

Technical data

Material	Polycarbonate, colored 10% fiber-glass reinforced
Color	gray RAL 7032, black
Continous temperature	- 40 °C to + 100 °C)
Fire protection class	UL 94 V-0



Ordering details handle strip FP

length [mm]	gray order no. 409.	black order no. 409.
49.36	103 810	058 910
59.52	103 812	058 912
69.68	103 814	058 914
105.24	103 821	058 921
150.80	103 828	058 928
211.92	103 842	058 942
[49.36 59.52 69.68 105.24 150.80	409. 49.36 103 810 59.52 103 812 69.68 103 814 105.24 103 821 150.80 103 828

Ident-Plate

for handle FP. The ident-plate is markable and printable, snapped in after mounting the handle to the front panel.

Material: aluminum Finish: anodized

Ordering details ident-plate

width [HP]	length [mm]	order no. 409.
6	29.04	022 792
7	34.12	022 793
8	39.20	022 794
10	49.36	022 796
12	59.52	022 798
14	69.86	022 800
21	105.24	022 807
28	150.80	022 814
42	211.92	040 652

Mounting parts of the cassette

	order no. 409.
To assemble the strut and the top/bottom plates to the profiles	
Oval head screw M 2.5 x 5	039 691
To assemble the rear plate to the profiles	
Oval head screw M 3 x 12	108 963
Spring washer A 3	040 969
To assemble the front panel to the profiles	
Counter sunk screw M 3 x 12	108 962
To assemble the cassette into the subrack	
Screw retainer 2.5, gray	100 539
Screw M 2.5 x 11.3	101 917

Mounting parts for handles: Minimum order quantity each 100 pieces


	order no. 409.
Washer 2.7	013 911
Self tapping screw M 2.5 x 10	040 401



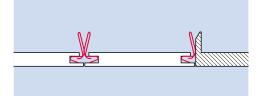
This catalog contains stock and standard parts. Other products and sizes on request. 4.10



Accessories Pan head screw M2,2 x 6,5 Minimum order quantity 100 pieces order no.: 409. 022 672







Card Guide for Cassette

This card guide is snap-in and screw-on type.

Technical data

Material
Color
Continous temperature
Fire protection class

Noryl
 DAL 2005
RAL 7035
 – 40 °C to + 115 °C
 UL 94 V-0

Ordering details

	nom. length [mm]	PCB thickness [mm]	order no. 409.
Card guide for cassette	100	1.6	041 012
Card guide for cassette	160	1.6	041 008

PCB Retainer

To secure PCB's inside the cassette. Assembled together with the card guide.

Technical data

Material	Noryl
Color	RAL 7035
Continous temperature	– 40 °C to + 115 °C
Fire protection class	UL 94 V-0

order no.: 409. 043 488

Male Connector Assembly Kit

To assemble male connectors of type B, C, D, E, F, G, or H reg. DIN EN 60603 in rear panels.

Material: steel

Finish: galvanized und colorless chromated

Delivery: 1 male connector bracket top 1 male connector bracket bottom Mounting parts

order no.: 409. 046 098

RFI-Spring F3

The RFI-contact spring for inserting into the side edges of the front panel.

Ordering details

	order no. 409.
For one flat front panel 2 RFI-springs are need	eded.
RFI spring F3 - 3U	111 112
RFI spring F3 - 6U	111 116
For assemble the RFI spring F3	
Roller cutter	118 433

Accessories for Cassettes



Mounting Block

To connect top/bottom plate with rear panel. The mounting block can also be used to enhance RFI shielding in conjunction with blank rear panel RG. The rear panel can be additionally drilled for extra contact points.

order no.: 409. 044 090

Backplane Holder

To assemble backplanes on top/bottom plate.

order no.: 409. 119 013

Accessories

Minimum order quantity each 100 pieces		
	order no.	
	409.	
To assemble the rear plate and the backplane holder at the top/bottom plates		
Oval head screw M 2.5 x 6	046 999	
To assemble the backplane or the rear panel at the mounting block or backplane holder		
Oval head screw Taptite M 2.5 x 10	040 401	
Spring washer 2.7	013 911	



Cassette Angle

To assembly a free wiring level inside of the cassette. Mounted on the top/bottom plate.

Material: Finish:

galvanized and colorless chromated

Ordering details cassette angle

steel

length [mm]	for cassette nom. width [HP]	order no. 409.
9.18	8	039 851
19.34	10	039 853
29.50	12	039 855
39.66	14	039 857
75.22	21	039 864
110.78	28	039 954
181.90	42	039 968

Accessories

Minimum order quantity each 100 pieces

	order no. 409.
To assemble the casssette angle at the top/bottom plates	
Oval head screw M 2.5 x 5	039 691
To assemble the connectors at the cassette angle	
Tapered screw M 2.5 x 6.5	032 708

Accessories for Cassettes



Shell

To cover the open space between the top and bottom rear panels for 6-U-cassette. The shell is assembled at the strut.

Material: Finish:

aluminum colorless chromated

Ordering details

0		
	nom. width [HP]	order no. 409.
Shell 08	8	040 348
Shell 10	10	040 350
Shell 12	12	040 352
Shell 14	14	040 354
Shell 21	21	040 361
Shell 28	28	040 368
Shell 42	42	040 382

Accessories

Oval head screw M 3 x 12 Minimum order quantity 100 pieces

Screw retainer 2.5 - M 2.5

order no.: 409. 108 963



Screw retainer, grounding bushing and screw

Technical data

rechnical data	
Material	POM
Color	gray or black
Continous temperature	– 40 °C to + 100 °C

To 2.5 mm thickness front panels, for pushing in the screw

Ordering details

Minimum order quantity 100 pieces

	Color	order no. 409.
Screw retainer 2.5 - M 2.5	gray	100 539
Screw retainer 2.5 - M 2.5	black	100 538

Grounding Bushing M 2.5

To press in to the front panel in order to get electrical bounding to the cassette even when the front panel is anodized.

Material: brass, nickel plated


Minimum order quantity 10 pieces

order no.: 409. 082 594


Screw M2.5 x 11.3 for 2.5 mm thick Front panels

Material: Knurled head screw: steel nickel plated Others: stainless steel

Ordering details



Cassette with Heat Sink



Ordering details cassette with heat sink

height [U]	depth [mm]	cassette + heat sink- width [HP]	order no. 409.
3	160	12 + 8	168 938
3	160	28 + 8	168 939
3	220	12 + 8	168 940
3	220	28 + 8	168 941

Accessories

	order no. 409.	
For one flat front panel 2 RFI-springs are needed.		
RFI spring F3 - 3U	111 112	
For assemble the RFI spring F3		
Roller cutter	118 433	

Cassette with Heat Sink

This cassette is designed for passive cooling of electronic sub assemblies and systems. The thermal power loss which is generated in the 19" cassette is dissipated by a heat sink which also serves as sidewall. The heat sink is covered by an asymmetric front panel. Euroboards are being fitted into card guides which can be snapped in every possible position in the cassette. A wide range of accessories, for example rear cover, handle and handle strip in different colors and types are available. The front panel can be fitted with RFI springs to realize RFI shielding of the front of the subrack. Optionally the complete cassette can be RFI shielded.

Delivery

- 4 depth profiles
- 1 side plates
- 1 heat sink, aluminum blank
- 1 rear panel 3 U
- 2 top/bottom plate
- 1 front panel, with slits in the side edges for insertion of RFI gaskets
- 1 handle
- 1 aluminum ident-plate
- Mounting parts

Delivery

The cassette is delivered unassembled as individual parts or as a kit.